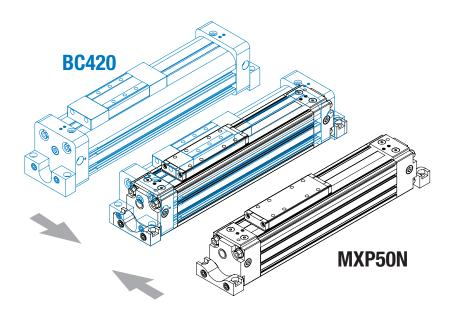
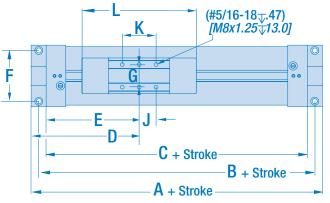
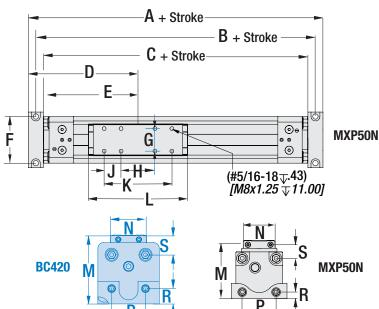


8100_4011_00







Conversion from BC420 to MXP50N

Bore Size:

The bore size of the BC420 is 2" [50 mm]. The bore size of the MXP50N is 2" [50 mm].

Envelope Size:

With foot mounts, the overall length, height and width of the BC420 is slightly larger than the MXP50N of equal stroke length.

Dead Length:

Dead length is the part of the band cylinder required for mounting and mechanisms. The overall length of a band cylinder is the stroke length plus the dead length ("C" dimension in the table).

The BC420 dead length is 12.362" [313.99 mm] compared to the MXP50N at 12.585" [319.66mm].

Dimensions in inches

BC420

	BC420	MXP50N
	DU420	MINCAVIM
Α	14.362	14.585
В	13.338	13.585
C	12.362	12.585
D	7.181	7.292
Е	6.181	6.292
F	3.375	3.104
G	1.500	1.500
Н	-	2.250
J	2.668	1.035
K	2.250	4.500
L	7.585	6.569
M	4.578	3.862
N	2.371	2.126
Р	2.250	2.250
R	0.891	0.425
S	1.310	1.187

Dimensions in millimeters

	BC420	MXP50N
Α	364.79	370.46
В	338.79	345.06
C	313.99	319.66
D	182.40	185.23
Е	157.00	159.83
F	85.73	78.85
G	38.10	38.10
Н	-	57.15
J	67.76	26.27
K	57.15	114.30
L	192.66	166.84
M	116.28	98.09
N	60.23	54.00
P	57.15	57.15
R	22.63	10.80
S	33.27	30.15

MOUNTING

MOUNTING VIA HEAD BOLTS:

Bolt pattern "P" on the BC420 is 2.250" [57.15mm] square. Bolt pattern "P" on the MXP50N is 2.250" [57.15mm] square.

CARRIER RELATION TO HEAD BOLT MOUNTING:

1. Distance from the top of the carrier to the center of the top mounting bolts "S" is decreased by 0.123" [3.12mm].

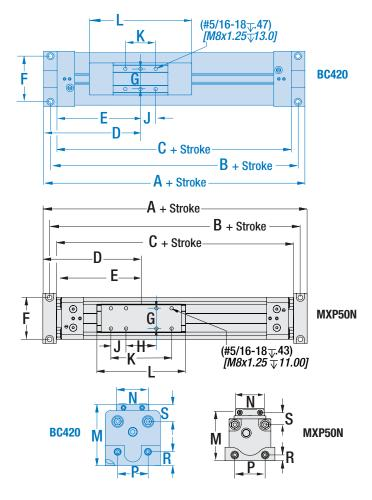
MOUNTING VIA FOOT MOUNTS:

- 1. When mounting the BC420 with foot mounts the distance between the mounting brackets "B" is increased by 0.247" [6.27mm] when using the MXP50N.
- 2. Height of the carrier relative to the bottom of the foot mounts "M" is reduced by 0.716" [18.19mm].

CARRIER:

- 1. Carrier bolt pattern "G" & "K" of the BC420 is replicated on the MXP50N.
- 2. Carrier length "L" decreases by 1.02" [52.58mm].
- 3. Distance from the center of the carrier to the back edge of the head "E" increased by 0.111" [2.82mm].
- 4. Additional mounting holes "K" are available on the MXP50N.

Drawing repeated for reference



ORDERING

SAMPLE CROSSOVER CONFIGURATION:

DISCONTINUED **BC420 NP SK5.000 FM2**

Config. String: BC420 NP SK5.000 FM2

Bore Size: 2" [50 mm]

Unit of measure: SK (inches)

Stroke length 5.000 in

FM: Foot mount for actuator mounting,

Quantity: 2

NEW

MXPXN NP SK5.000 FM2

Config. String: MXP50N NP SK5.000 FM2

Bore Size: 2" [50 mm]

Unit of measure: SK (inches)

Stroke length 5.000 in

FM: Foot mount for actuator mounting,

Quantity: 2



COMPANY WITH QUALITY SYSTEM
CERTIFIED BY DNV GL
= ISO 9001=

3800 County Road 116, Hamel, MN 55340 USA http://www.Tolomatic.com • Email: Help@Tolomatic.com Phone: (763) 478-8000 • Fax: (763) 478-8080 • Toll Free: 1-800-328-2174

All brand and product names are trademarks or registered trademarks of their respective owners. Information in this document is believed accurate at time of printing. However, Tolomatic assumes no responsibility for its use or for any errors that may appear in this document. Tolomatic reserves the right to change the design or operation of the equipment described herein and any associated motion products without notice. Information in this document is subject to change without notice.